PRODUCT INFORMATION

Description 12-110V Non-Heated LED Work Light

with Spot Beam Pattern

 Height
 162.31 mm / 6.39 in

 Width
 123.95 mm / 4.88 in

 Depth
 52.58 mm / 2.07 in

Shape Round

Outer Lens Material Polycarbonate

Outer Lens Color Clear

Housing Material Polycarbonate

Housing Color Black

Mounting Hardware (x1) M8-1.25 x 20mm Mounting Bolt

Description

Mounting Type Universal Pedestal Mount

Minimum Operating -40 °C / -40 °F

Temperature

Maximum Operating $65 \, ^{\circ}\text{C} \, / \, 149 \, ^{\circ}\text{F}$

Temperature

Connector or Wiring Integrated 2-Pin Deutsch Weather-Proof

Socket (DT04-2P)

Mating Connector 2-Pin Deutsch Weather-Proof Plug

(DT06-2S)

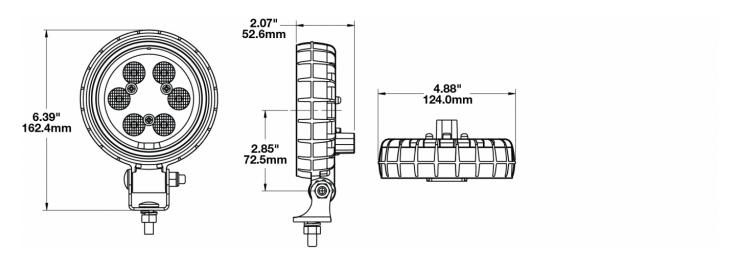
Product Weight 1.52 lbs / 0.69 kgs Shipping Weight 3.00 lbs / 1.36 kgs







PRODUCT DIMENSIONS



ELECTRICAL SPECIFICATIONS

Input Voltage 12-110V DC **Operating Voltage** 10-130V DC

Transient Spike Protection 330V Peak @ 1 HZ-100 Pulses

Red Wire Positive **Black Wire** Negative **Current Draw**

1.3A @ 12V DC 0.6A @ 24V DC

0.2A @ 110V DC



REGULATORY STANDARDS COMPLIANCE









Buy America Standards CISPR 22 IEC IP69K Tested to ECE Reg. 10 (Radiated Emissions only) CISPR 12 Eco Friendly SAE J1113-13 UL Recognized

PHOTOMETRIC SPECIFICATIONS

Raw Lumen Output 1,080 Effective Lumen 780


Output

Nominal LED Color

Temperature

Beam Pattern(s) Forward Lighting - Spot

5000 K



APPLICATIONS













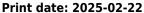














PRODUCT WARNINGS

For California residents:

▲ WARNING: Cancer and reproductive harm - www.P65Warnings.ca.gov.

AVERTISSEMENT: Cancer et effet nocif sur la reproduction - www.P65Warnings.ca.gov.

ACCESSORIES



Part Number 8200101 Stainless Steel Mounting Kit for Work Lights & Marine Lights



Part Number 8200011 Magnet Mount Kit for XD Series Work Lights



Part Number 8200491 Mounting Kit For Work Lights

RELATED PRODUCTS



Part Number 1403241 12-24V Non-Heated LED Work Light with Flood Beam Pattern



Part Number 1403251 12-24V Non-Heated LED Work Light with Trapezoid Beam Pattern



Part Number 1403261 12-24V Non-Heated LED Work Light with Spot Beam Pattern



Part Number 1403271 12-110V Non-Heated LED Work Light with Trapezoid Beam Pattern



Part Number 1403291 12-110V Non-Heated LED Work Light with Flood Beam Pattern



Part Number 1403471 12-24V LED Heated Work Light with Flood Beam Pattern



Part Number 1403481 12-24V LED Heated Work Light with Spot Beam Pattern



Part Number 1403491 12-24V LED Heated Amber Work Light with Flood Beam Pattern