LED Heated and Non Heated Work Lights - Model 670 XD

Description

Height Width Depth Shape **Outer Lens Material Outer Lens Color Housing Material Housing Color Mounting Hardware** Description **Mounting Type Minimum Operating** Temperature **Maximum Operating** Temperature **Connector or Wiring Mating Connector Product Weight Shipping Weight**

12-24V Non-Heated LED Work Light with Spot Beam Pattern 162.31 mm / 6.39 in 123.95 mm / 4.88 in 52.58 mm / 2.07 in Round Polycarbonate Clear Polycarbonate Black (x1) M8-1.25 x 20mm Mounting Bolt Universal Pedestal Mount -40 °C / -40 °F 65 °C / 149 °F Integrated 2-Pin Deutsch Weather-Proof Socket (DT04-2P) 2-Pin Deutsch Weather-Proof Plug (DT06-2S) 1.52 lbs / 0.69 kgs

2.77 lbs / 1.26 kgs

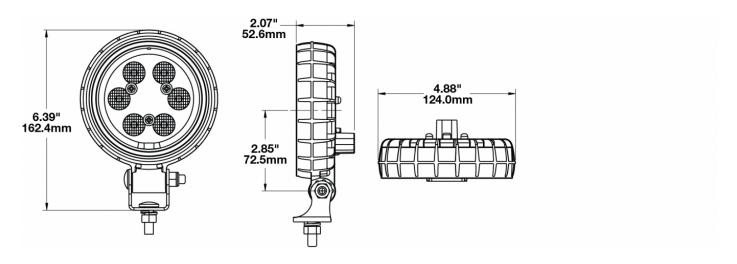






LED Heated and Non Heated Work Lights - Model 670 XD

PRODUCT DIMENSIONS



ELECTRICAL SPECIFICATIONS

Input Voltage	12-24V DC
Operating Voltage	10-30V DC
Transient Spike Protection	330V Peak @ 1 HZ-100 Pulses
Red Wire	Positive
Black Wire	Negative
Current Draw	1.3A @ 12V DC 0.6A @ 24V DC




LED Heated and Non Heated Work Lights - Model 670 XD

REGULATORY STANDARDS COMPLIANCE



CISPR 22 Eco Friendly IEC IP69K SAE J1113-13 Tested to ECE Reg. 10 UL Recognized (Radiated Emissions only)

PHOTOMETRIC SPECIFICATIONS



APPLICATIONS



Print date: 2025-04-25 © 2025 J.W. Speaker Corporation • Germantown, WI U.S.A. www.jwspeaker.com • speaker@jwspeaker.com • 262.251.6660



LED Heated and Non Heated Work Lights - Model 670 XD PRODUCT WARNINGS

For California residents:

WARNING: Cancer and reproductive harm - <u>www.P65Warnings.ca.gov</u>.

AVERTISSEMENT: Cancer et effet nocif sur la reproduction - <u>www.P65Warnings.ca.gov</u>.

ACCESSORIES







Part Number 8200011 Magnet Mount Kit for XD Series Work Lights



LED Heated and Non Heated Work Lights - Model 670 XD

RELATED PRODUCTS



Part Number 1403241 12-24V Non-Heated LED Work Light with Flood Beam Pattern



Part Number 1403251 12-24V Non-Heated LED Work Light with Trapezoid Beam Pattern



Part Number 1403271 12-110V Non-Heated LED Work Light with Trapezoid Beam Pattern



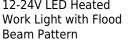
Part Number 1403281 12-110V Non-Heated LED Work Light with Spot Beam Pattern



Part Number 1403291 12-110V Non-Heated LED Work Light with Flood Beam Pattern



Part Number 1403471 12-24V LED Heated





Part Number 1403481 12-24V LED Heated Work Light with Spot Beam Pattern



Part Number 1403491 12-24V LED Heated Amber Work Light with Flood Beam Pattern

